

2020 Team USA Men Day 1 (2019 Beijing)



Oil Pattern Distance **Reverse Brush Drop** Oil Per Board 50 ul **Forward Oil Total Reverse Oil Total Volume Oil Total** 22.2 mL 11.35 mL 33.55 mL **Tank Configuration Tank A Conditioner Fire** Tank B Conditioner N/A Ice

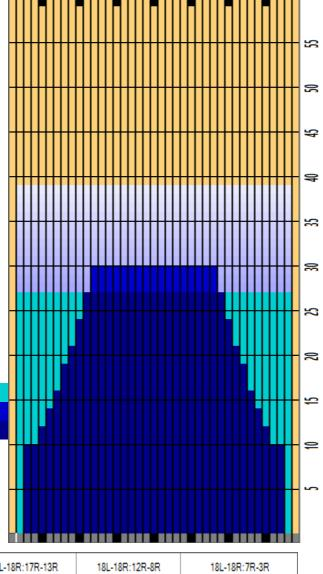
	START	STOP	LOADS	SPEED	BUFFER	TANK	CROSSED	START	END	FEET	T.OIL
1	2L	2R	4	14	4	В	148	0.0	5.9	5.9	7400
2	2L	2R	2	18	4	В	74	5.9	11.0	5.1	3700
3	2L	2R	2	18	3	В	74	11.0	16.1	5.1	3700
4	2L	2R	1	18	3	В	37	16.1	18.6	2.5	1850
5	2L	2R	1	18	3	В	37	18.6	21.1	2.5	1850
6	2L	2R	1	22	3	В	37	21.1	24.2	3.1	1850
7	2L	2R	1	22	3	В	37	24.2	27.3	3.1	1850
8	2L	2R	0	22	3	В	0	27.3	36.0	8.7	0
9	2L	2R	0	30	1	В	0	36.0	39.0	3.0	0

	START	STOP	LOADS	SPEED	BUFFER	TANK	CROSSED	START	END	FEET	T.OIL
1	2L	2R	0	30	3	Α	0	39.0	30.0	-9.0	0
2	12L	12R	1	22	3	Α	17	30.0	26.9	-3.1	850
3	11L	11R	1	22	3	Α	19	26.9	23.8	-3.1	950
4	10L	10R	1	18	3	Α	21	23.8	21.3	-2.5	1050
5	9L	9R	1	18	3	Α	23	21.3	18.8	-2.5	1150
6	8L	8R	1	18	3	Α	25	18.8	16.3	-2.5	1250
7	7L	7R	1	18	4	Α	27	16.3	13.8	-2.5	1350
8	6L	6R	1	14	4	Α	29	13.8	11.9	-1.9	1450
9	5L	5R	1	14	4	Α	31	11.9	10.0	-1.9	1550
10	3L	3R	1	14	4	Α	35	10.0	8.1	-1.9	1750
11	2L	2R	0	14	4	Α	0	8.1	0.0	-8.1	0

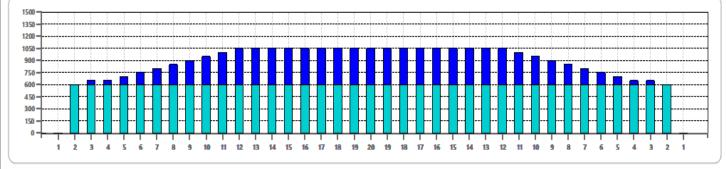
Cleaner Ratio Main Mix NA Cleaner Ratio Back End Mix NA Cleaner Ratio Back End Distance NA Buffer RPM: $4 = 700 \mid 3 = 500 \mid 2 = 200 \mid 1 = 100$

Download PDF for full description.

Forward Reverse Combined



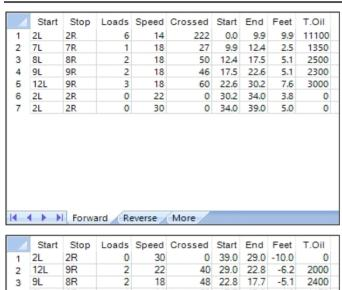
Item	3L-7L:18L-18R	L-7L:18L-18R 8L-12L:18L-18R		18L-18R:17R-13R	18L-18R:12R-8R	18L-18R:7R-3R	
Description	Outside Track:Middle	Middle Track:Middle	Inside Track:Middle	Mlddle: Inside Track	Middle:Middle Track	Middle:Outside Track	
Track Zone Ratio	1.48	1.11	1	1	1.11	1.48	



2019 PBA CHAMELEON 39



Oil Pattern Distance: 39 Feet Reverse Brush Drop: 39 Feet Oil Per Board: 50 uL Forward Oil Total: 20.25 mL Reverse Oil Total: 13.25 mL Volume Oil Total: 33.5 mL 405 Boards Forward Boards Crossed: Reverse Boards Crossed: 265 Boards **Total Boards Crossed:** 670 Boards



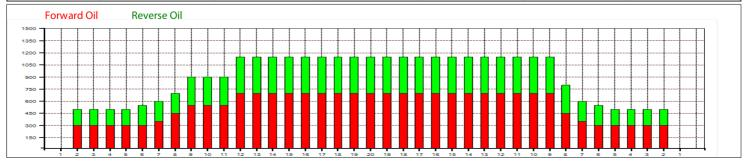
Forward Reverse More											
	Start	Stop	Loads	Speed	Crossed	Start	End	Feet	T.Oil		
1	2L	2R	0	30	0	39.0	29.0	-10.0	0		
2	12L	9R	2	22	40	29.0	22.8	-6.2	2000		
3	9L	8R	2	18	48	22.8	17.7	-5.1	2400		
4	6L	6R	1	14	29	17.7	15.8	-1.9	1450		
5	2L	2R	4	14	148	15.8	7.9	-7.9	7400		
6	2L	2R	0	14	0	7.9	0.0	-7.9	0		
4	(N N	Fone	ard Re	werse	More						

Conditioner:
Type In or Select
One
TransferType:
Type In or Select
One

Reverse Combined

Buff

Item	3L-7L:18L-18R	8L-12L:18L-18R	13L-17L:18L-18R	18L-18R:17R-13R	18L-18R:12R-8R	18L-18R:7R-3R
Description	Outside Track:Middle	Middle Track:Middle	Inside Track:Middle	Mlddle: Inside Track	Middle:Middle Track	Middle:Outside Track
Track Zone Ratio	2.17	1.26	1	1	1.06	2.17



2019 PBA DON JOHNSON 40



Oil Pattern Distance: 40 Feet Reverse Brush Drop: 35 Feet Oil Per Board: 50 uL Forward Oil Total: 18.15 mL Reverse Oil Total: 12.55 mL Volume Oil Total: 30.7 mL 251 Boards 363 Boards 614 Boards Forward Boards Crossed: Reverse Boards Crossed: **Total Boards Crossed:**

	Start	Stop	Loads	Speed	Crossed	Start	End	Feet	T.Oil
1	2L	2R	3	14	111	0.0	3.9	3.9	5550
2	2L	2R	3	18	111	3.9	11.5	7.6	5550
3	4L	4R	1	18	33	11.5	14.0	2.5	1650
4	7L	7R	1	18	27	14.0	16.5	2.5	1350
5	10L	10R	2	18	42	16.5	21.6	5.1	2100
6	13L	13R	2	22	30	21.6	27.8	6.2	1500
7	16L	16R	1	22	9	27.8	30.9	3.1	450
8	2L	2R	0	22	0	30.9	40.0	9.1	0
	\longleftrightarrow	Forwa	ard Re	everse	More				

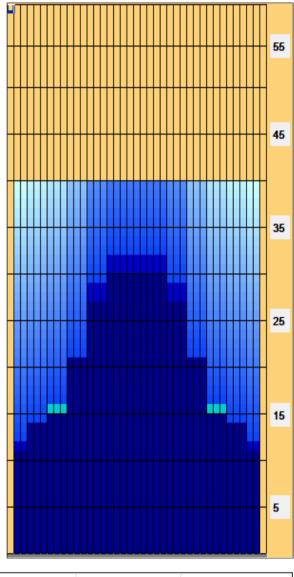
	Start	Stop	Loads	Speed	Crossed	Start	End	Feet	T.Oil		
1	2L	2R	0	30	0	40.0	32.0	-8.0	0		
2	16L	16R	1	22	9	32.0	28.9	-3.1	450		
3	13L	13R	3	18	45	28.9	21.3	-7.6	2250		
4	10L	10R	3	14	63	21.3	15.4	-5.9	3150		
5	7L	7R	1	14	27	15.4	13.5	-1.9	1350		
6	4L	4R	1	14	33	13.5	11.6	-1.9	1650		
7	2L	2R	2	14	74	11.6	7.7	-3.9	3700		
8	2L	2R	0	14	0	7.7	0.0	-7.7	0		

Conditioner: Type In or Select One TransferType: Type In or Select One

Reverse

Forward

Combined Buff



Item	3L-7L:18L-18R	8L-12L:18L-18R	13L-17L:18L-18R	18L-18R:17R-13R	18L-18R:12R-8R	18L-18R:7R-3R
Description	Outside Track:Middle	Middle Track:Middle	Inside Track:Middle	MIddle: Inside Track	Middle:Middle Track	Middle:Outside Track
Track Zone Ratio	2.4	1.6	1.05	1.05	1.6	2.4

